Records of adventive aleocharine beetles (Coleoptera: Staphylinidae: Aleocharinae) found in Canada

Jan Klimaszewski¹

Natural Resources Canada, Canadian Forest Service, Laurentian Forestry Centre, 1055 du P.E.P.S., Québec, Quebec, Canada G1V 4C7

Volker Assing

Gabelsbergerstr. 2, D-30163 Hannover, Germany

Christopher G. Majka

Nova Scotia Museum of Natural History, 1747 Summer Street, Halifax, Nova Scotia, Canada B3H 3A6

Georges Pelletier

Natural Resources Canada, Canadian Forest Service, Laurentian Forestry Centre, 1055 du P.E.P.S., Québec, Quebec, Canada G1V 4C7

Reginald P. Webster

24 Millstream Drive, Charters Settlement, New Brunswick, Canada E3C 1X1

David Langor

Natural Resources Canada, Canadian Forest Service, Northern Forestry Centre, 5320–122 Street, Edmonton, Alberta, Canada T6H 3S5

Abstract—Eight additional adventive aleocharine beetles, native to the Palaearctic region, are reported from Canada, five of them for the first time. They belong to three tribes: *Crataraea suturalis* (Mannerheim) (Nova Scotia, Saskatchewan, British Columbia) and "*Meotica pallens* (Redtenbacher)" (Ontario, British Columbia) belong to Oxypodini; *Atheta (Chaetida) longicornis* (Gravenhorst) (Nova Scotia, Quebec), *Atheta (Thinobaena) vestita* (Gravenhorst) (New Brunswick), *Dalotia coriaria* (Kraatz) (Alberta), *Dinaraea angustula* (Gyllenhal) (Nova Scotia, Prince Edward Island, Quebec, Alberta), and *Nehemitropia lividipennis* (Mannerheim) (New Brunswick, Nova Scotia, Prince Edward Island, Quebec, Ontario) belong to Athetini; and *Homalota plana* (Gyllenhal) (Nova Scotia, New Brunswick) belongs to Homalotini. These species have likely been introduced into Canada from Europe by various anthropogenic activities, and their bionomics and possible modes of introduction are discussed. For each species, a short diagnosis and habitus and genital images are provided to assist with identification. The habitus and genital images are provided in the abstract.

Résumé—Huit espèces additionnelles de coléoptères aleocharines, originaires de la région Paléarctique, sont rapportées pour le Canada, parmi lesquelles cinq sont mentionnées pour la première fois. Elles appartiennent aux trois tribus suivantes : Oxypodini (2 espèces) — *Crataraea suturalis* (Mannerheim) (Nouvelle-Écosse, Saskatchewan, Colombie-Britannique), « *Meotica pallens* (Redtenbacher) » (Ontario, Colombie-Britannique); Athetini (5 espèces) — *Atheta* (*Chaetida*) longicornis (Gravenhorst) (Nouvelle-Écosse, Québec), Atheta (Thinobaena) vestita (Gravenhorst) (Nouveau-Brunswick), *Dalotia coriaria* (Kraatz) (Alberta), *Dinaraea angustula* (Gyllenhal) (Nouvelle-Écosse, Île-du-Prince-Édouard, Québec, Alberta), *Nehemitropia lividipennis* (Mannerheim) (Nouvelle-Écosse, Île-du-Prince-Édouard, Nouveau-Brunswick, Québec, Ontario); and Homalotini (1 espèce) — *Homalota plana* (Gyllenhal) (Nouvelle-Écosse, Nouveau-

Received 21 December 2005. Accepted 19 September 2006.

¹Corresponding author (e-mail: jklimasz@nrcan.gc.ca).

Brunswick). Ces espèces ont probablement été introduites au Canada depuis l'Europe au travers d'activités anthropiques. Leur bionomique et les différents modes d'introduction possibles sont discutés. Pour chaque espèce, une courte diagnose ainsi que des images de l'habitus et des parties génitales de l'insecte sont fournies pour faciliter l'identification. Ces images sont présentées pour la premières fois pour ces espèces en Amérique du Nord. Les nouvelles mentions pour les États-Unis ne sont pas incluses dans ce résumé.

Introduction

Rove beetles are mainly litter-dwelling creatures, and they are abundant and diverse in most terrestrial habitats. These characteristics make them prone to accidental introductions into other regions (Klimaszewski et al. 2002a). The predominantly predatory aleocharines constitute at least 30% of the total number of rove beetle species, depending on the region. They are small, highly mobile, and common in organic litters. Humans often inadvertently introduce them into other regions of the world with imported domestic livestock, plants, and soil (Klimaszewski et al. 2002a). The introduced and highly competitive predatory species may threaten native species and cause imbalances in previously established predator-prey relationships (Klimaszewski et al. 2002a). This, in turn, may promote expansion of some insect pests. The devastating effects of predatory species on native fauna are illustrated by two introduced vespid wasps in New Zealand (Beggs et al. 1996). These vespids have devastating effects on native arthropods and some species of birds (Beggs 2001). At high density they may restructure insect communities within native forests, causing flow-on effects throughout the food chain, including insectivorous birds (Beggs 2001). Even as prey items, adventive species can effect important changes in natural ecosystems. For instance, the adventive weevil Barypeithes pellucidus (Boheman) (Curculionidae) has become a major component of the diet of red-backed salamanders, Plethodon cinereus (Green), in forests in New York and Pennsylvania (Maerz et al. 2005).

The species-rich tribe Athetini Casey is known to have many adventive species all over the world (Muona 1984; Klimaszewski and Peck 1986; Sivasubramaniam *et al.* 1997; Klimaszewski *et al.* 2002*a*; Gusarov 2003). Muona (1984) recorded 22 Palaearctic aleocharine species occurring in North America, including 17 athetines, but only 7 of these species were recorded from Canada (*Gnypeta caerula* (Sahlberg), *Dochmonota rudiventris*

(Eppelsheim), Geostiba circellaris (Gravenhorst), Philhygra botanicarum (Muona) (we now regard P. botanicarum as a Holarctic species, hence it is not included in the list of adventive species in Appendix A), Mocyta fungi (Gravenhorst), Boreophilia islandica (Kraatz), and Amischa analis (Gravenhorst)), and the rest were recorded from the United States. Gusarov (2003) revised some types of North American aleocharines and provided new records of three adventive species in Canada (Atheta (Datomicra) dadopora Thomson, Aloconota sulcifrons (Stephens), and Drusilla canaliculata (Fabr.)). In this paper we provide records of eight additional adventive aleocharines in Canada, including two oxypodines, five athetines, and one homalotine. Klimaszewski et al. (2006) provided three records for introduced Oxypoda Mannerheim species discovered in Canada. A detailed list of 39 adventive aleocharine species in Canada, with references, is provided in Appendix A. Some additional data on recently introduced species of Coleoptera, including the rove beetle Phloeocharis subtilissima Mannerheim. which arrived at the port of Halifax, were published and discussed by Majka and Klimaszewski (2004). Majka et al. (2006) newly reported the Palaearctic species Atheta celata (Erichson) in North America from specimens collected in Nova Scotia.

Knowledge should help us in the future to monitor range expansions and the potential negative effects of introduced species on native fauna. It is of crucial importance to closely monitor species introductions and to understand the very nature of these species' colonization ability, impact on native species, and mechanism of introduction.

Material and methods

About 210 adult aleocharine specimens from Canada were examined. Beetles were sampled by sifting forest litter and by using pitfall traps, intercept traps, pitfall-light traps, and other unspecified collecting methods. Almost all specimens were dissected to study genital characters. The genital structures were dehydrated in absolute alcohol, transferred to xylene, mounted in Canada balsam on celluloid microslides, and pinned with the specimens from which they originated. The images were obtained from an image processing system (Nikon SMZ1500 stereoscopic microscope, Nikon DXM 1200F digital camera, Nikon View 5 COOLPIX NSA, version 5.1.2, and Adobe Photoshop software).

Terminology mainly follows that used by Seevers (1978), Klimaszewski (1984), and Ashe (2001). The ventral part of the median lobe of the aedeagus is considered that with the foramen mediale of the bulbus with ductus ejaculatorius, and the opposite side is referred to as the dorsal part.

Collection abbreviations

- CGMC Christopher G. Majka collection, Halifax, Nova Scotia, Canada
- LFC Natural Resources Canada, Canadian Forest Service, Laurentian Forestry Centre, Québec, Quebec, Canada
- NoFC Natural Resources Canada, Canadian Forest Service, Northern Forestry Centre, Edmonton, Alberta, Canada
- NSMC Nova Scotia Museum collection, Halifax, Nova Scotia, Canada
- NSNR Nova Scotia Department of Natural Resources Insectary, Shubenacadie, Nova Scotia, Canada
- RPWC Reginald P. Webster private collection, Fredericton, New Brunswick, Canada

New Canadian records of adventive aleocharine rove beetles

I. Tribe Oxypodini Thomson

Crataraea suturalis (Mannerheim)

(Figs. 1, 9–15)

Bolitochara suturalis Mannerheim 1830: 82; Fenyes 1920: 30.

As *Crataraea*: Horion 1967: 361; Benick and Lohse 1974: 289; Moore and Legner 1975: 391; Seevers 1978: 69; Downie and Arnett 1996: 508; Ashe 2001: 361; Smetana 2004: 471.

Material examined

CANADA. Nova Scotia: Sable Island, West end, 6.vii.1967, H.F. Howden (CNC) 1 male. **Saskatchewan:** Tp. 7, Rge. 2, W. 3, Mer., 23.vii.1980, lot 2, B.F. and J.L. Carr (LFC) 2 males. **British Columbia:** Creston, 12.v.1956, G. Stace Smith (CNC) 1 female.


Diagnosis

Crataraea suturalis may be distinguished from other Nearctic aleocharines by the following combination of characters: length 2.3-3.0 mm; body robust; integument dark brown with rust-brown antennae, legs, posterior region of elytra and suture (Fig. 1); pubescence long and sparse, yellowish brown, punctation fine but slightly coarser on elytra (Fig. 1); head flattened medially; antennal segments 6-10 strongly transverse (Fig. 1); pronotum strongly transverse and bisinuate basally (Fig. 1); elytra transverse, subparallel, and strongly sinuate apically (Fig. 1); abdomen with deeply impressed basal tergites (Fig. 1); median lobe of aedeagus with strongly arched tubus in lateral view, apical part narrowly elongate, base with strong triangular projection (Fig. 9); apical lobe of paramere small (Fig. 10); male tergite eight transverse and truncate apically, antecostal suture approximately straight (Fig. 11); male sternite eight transverse with rounded apicomedian projection, antecostal suture sinuate (Fig. 12); spermatheca with club-shaped capsule and sinuate stem (Fig. 13); female tergite eight transverse and truncate apically, antecostal suture pointed medially (Fig. 14); sternite eight transverse and broadly rounded apically, antecostal suture sinuate and pointed medially (Fig. 15).

Distribution

Crataraea suturalis is a Palaearctic species recorded from Europe, Asia, North Africa, Iceland, and North America (Benick and Lohse 1974; Horion 1967; Smetana 2004). Moore and Legner (1975) provided records of this species from Virginia, South Carolina, and Missouri and an unspecified record from Canada. Seevers (1978) reported this species as widely distributed in North America: Vermont, Massachusetts, Pennsylvania, Illinois, Iowa, and California. Downie and Arnett (1996) provided an additional record from Indiana. In this paper, we record this species for the first time from several localities in Canada ranging from Nova

Figs. 1–5. Aleocharine beetles: 1, Crataraea suturalis; 2, "Meotica pallens"; 3, Atheta longicornis; 4, Atheta vestita; and 5, Dalotia coriaria. Apical part of abdomen (Figs. 1, 3, 4) and legs removed.

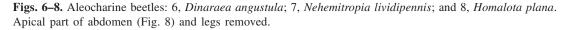



Scotia to Saskatchewan and British Columbia. The British Columbia and Nova Scotia records may represent independent introductions.

Bionomics

The species is capable of flight and has been reported from a wide range of habitats, most of them synanthropic or related to nests, such as heaps of straw, haystacks, stables, barns, pigeon dung, rotting mushrooms, rotting tree trunks with ants, and occasionally forest leaf litter and other natural habitats (Horion 1967).

Sable Island, where this species has been found, is a 45 km long sand bar located near the edge of the continental shelf, 160 km from the nearest point of land. Its fauna includes a very large suite of adventive insects. Forty-five of the 148 species of Coleoptera recorded there (30%) are of Palaearctic origin, including 13 species of Staphylinidae (Howden et al. 1970; Wright 1989). Agricultural activity commenced there in 1553 when Portuguese fishermen arrived with cattle and pigs, and there has been much deliberate and accidental importation of plants and livestock, particularly since permanent habitation began in 1801. Consequently, many synanthropic beetles have been introduced there, including Ptinus fur (L.) and P. ocellus Brown (Anobiidae); Cryptophagus fallax Balfour-Browne (Cryptophagidae); Otiorhynchus ovatus (L.) and O. sulcatus (Fabr.) (Curculionidae); Dermestes lardarius L. (Dermestidae);





8. H. plana

Mycetaea subterranea (Fabr.) (Endomychidae); Cercyon haemorrhoidalis (Fabr.), C. pygmaeus (Illiger), and Cryptopleurum minutum (Fabr.) (Hydrophilidae); Dienerella ruficollis (Marsham) and Thes bergrothi (Reitter) (Latridiidae); Aphodius fimentarius (L.), A. subterraneus (L.) (Scarabaeidae), and Orzaephilus mercator (Fauvel) (Silvanidae); and Creophilus maxillosus (L.), Quedius mesomelinus (Marsham), Bisnius sordidus (Gravenhorst), Philonthus cruentatus (Gmelin), P. debilis (Gravenhorst), P. politus (L.), and P. varians (Paykull) (Staphylinidae). Crataraea suturalis appears to be another member of this suite of insects, possibly introduced directly from Europe because the species is not otherwise present in Atlantic Canada.

The principal habitats for *C. suturalis* are decaying organic matter such as horse dung and carrion (dead fish, seabirds, sea mammals, and horses), which can be found in abundance on Sable Island.

"Meotica pallens (Redtenbacher)"

(Figs. 2, 16–22)

Homalota pallens Redtenbacher 1849: 662.

As *Meotica*: Bernhauer and Scheerpeltz 1926: 741; Benick and Lohse 1974: 249; Gusarov 2002: 85; Smetana 2004: 469.

Material examined

CANADA. Ontario: East Ottawa, Mer Bleue bog, 15.xi.1981, *ex* muskrat nest, A. Davies and J. Klimaszewski (LFC) 1 male, 1 female, 5 sex?. **British Columbia:** Vancouver Island, 21 km SW Campbell River, 49°51′55″N, 125°27′51″W, 29.vi–9.vii.1996, Balsam Cr. LT 1-M 31 (LFC) 1 male.

Diagnosis

"Meotica pallens" is externally similar to the Palaearctic *M. exilis* (Gravenhorst) and other congeners from which it can be readily distinguished by the differently shaped median lobe of the aedeagus (Figs. 16, 23) and the shape of

the spermatheca (Figs. 20, 24). It may be distinguished from other Nearctic aleocharines by the following combination of characters: length 1.3-1.6 mm, body minute, narrowly subparallel with abdomen broadening apically (Fig. 2); light rust-brown (Fig. 2); pubescence fine and sparse, yellowish brown, punctation fine (Fig. 2); head convex with small eyes, almost as wide and as large as pronotum; antennal segments 5-10 extremely transverse (Fig. 2); pronotum approximately as wide as long, broadest in apical third (Fig. 2); elytra subparallel and truncate posteriorly (Fig. 2); abdomen with moderately deeply impressed basal tergites (Fig. 2); median lobe of aedeagus with almost straight tubus in lateral view, apical part broadly triangular (Fig. 16); apical lobe of paramere small and heavily sclerotized (Fig. 17); male tergite eight slightly transverse and truncate apically, antecostal suture arcuate (Fig. 18); male sternite eight slightly transverse and truncate apically, antecostal suture approximately straight (Fig. 19); spermatheca Ushaped, capsule and duct without distinct separation (Fig. 20); female tergite eight elongate and truncate apically, antecostal suture arcuate (Fig. 21); sternite eight elongate and truncate apically, antecostal suture approximately straight (Fig. 22).

Distribution

There is considerable confusion about the concept of "*Meotica pallens* (Redtenbacher)" in Europe among various authors (Benick and Lohse 1974; Muona 1991; Smetana 2004). We have followed the concept of this species *sensu* Benick and Lohse (1974) (see discussion under Remarks). Gusarov (2002) provided the first records of *M. palens* (*sensu* Muona 1991) in North America, from Rhode Island and New Jersey. Ours is the first record of this genus and species in Canada. We report this species from Ontario, near Ottawa, and from the vicinity of Campbell River, Vancouver Island, British Columbia.

Bionomics

The Ontario specimens were captured from a muskrat nest near a *Sphagnum* bog in mid-October.

Remarks

There is a serious problem regarding the concept of "*Meotica pallens* (Redtenbacher)" in Europe; therefore, we have cited the name of this species within quotation marks. The Canadian specimens listed under this name are conspecific with the central European specimens cited as "*M. pallens* (Redtenbacher)" *sensu* Benick and Lohse (1974). According to Muona (1991), "*M. pallens* (Redtenbacher)" is synonymous with *M. lohsei* Benick, *M. hanseni* Scheerpeltz, *M. strandi* Scheerpeltz, and *M. strandi sensu* Muona (1979) but is different from the species listed from central Europe by Benick and Lohse (1974) under the same name. We have retained a tentative name of "*M. pallens* (Redtenbacher)" *sensu* Benick and Lohse for the Canadian specimens pending further studies in Europe.

In North America there are records of another Palaearctic species, Meotica exilis, from Maine (Moore and Legner 1975; Seevers 1978; Ashe 2001). According to Muona (1984), the Nearctic specimens identified as M. exilis represent a misidentification of Thecturota sp., and Muona (personal communication) believes that Ashe's (2001) record was not based on any specimens of M. exilis and Smetana's (2004) record is an error. All these records need to be verified in the future to avoid further confusion. Muona (1984) reported Meotica apicalis Benick, now a junior synonym of M. filiformis (Motschulsky), from California. Meotica bistrigata Bernhauer (Bernhauer 1909), described from Pennsylvania, was transferred by Seevers (1978) to the genus Alisalia Casey (Casey 1911).

II. Tribe Athetini Casey

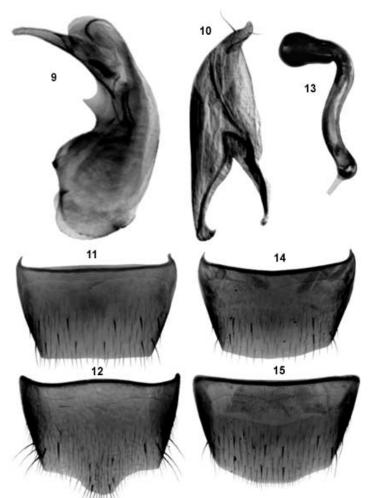
Atheta (Chaetida) longicornis (Gravenhorst)

(Figs. 3, 25-31)

Aleochara longicornis Gravenhorst 1802: 87.
As Atheta (Chaetida): Bernhauer and Scheerpeltz 1926: 669; Benick and Lohse 1974: 215; Muona 1984: 229; Smetana 2004: 378.

Material examined

CANADA. Nova Scotia: Halifax Co., Burnside, 5.vi.2003, on dead pig, mixed forest, C. Cormier (NSMC) 1 female; Colchester Co., Debert, 18.vii.1995, J. Ogden (NSNR) 1 male. **Quebec:** Saint-Augustin, 3.vii.2002, *ex* cow dung, J. Klimaszewski (LFC) 2 males, 2 females. **UNITED STATES. Minnesota:** Washington Co., Dellwood Grant Twp., 13.vii.1984,



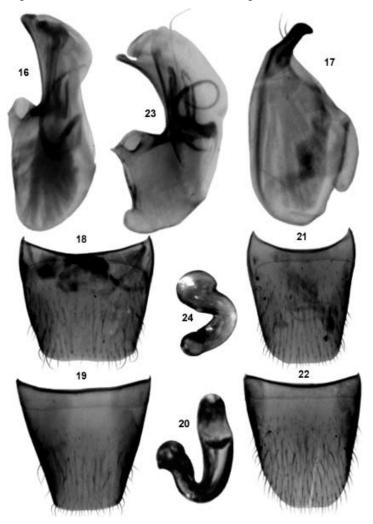
Figs. 9–15. Genital structures of *Crataraea suturalis*: 9, median lobe of aedeagus in lateral view; 10, paramere; 11, male tergite eight; 12, male sternite eight; 13, spermatheca; 14, female tergite eight; 15, female sternite eight.

ex bovine dung, sample No. 15, V. Cervenka (LFC) 2 sex?.

Diagnosis

Atheta longicornis is externally somewhat similar to some species of the subgenus *Dimetrota* by virtue of body shape and the long setae on the entire body. It may be distinguished from other Nearctic aleocharines by the following combination of characters: body subparallel (Fig. 3), with strong abdominal macrosetae; dark brown to black with yellow-brown or reddish-brown elytra and often apex of abdomen (Fig. 3); pubescence fine and sparse, dark brown to yellowish brown, punctation fine; head convex with moderately sized eyes, about two thirds as wide as pronotum (Fig. 3); elytra subparallel and truncate posteriorly (Fig. 3); abdomen with deeply impressed basal tergites and bearing strong macrosetae; median lobe of aedeagus with short, almost straight tubus in lateral view, apical part broadly rounded (Fig. 25); apical lobe of paramere short and broad (Fig. 26); male tergite eight about as long as wide and truncate apically, with more or less visible shallow emargination, antecostal suture arcuate (Fig. 27); male sternite eight slightly elongate and rounded apically, antecostal suture approximately straight (Fig. 28); spermatheca with club-shaped capsule and long and sinuate stem (Fig. 29); female tergite eight about as wide as long, antecostal suture arcuate (Fig. 30);

Figs. 16–24. Genital structures of *Meotica* species. "*Meotica pallens*": 16, median lobe of aedeagus in lateral view; 17, paramere; 18, male tergite eight; 19, male sternite eight; 20, spermatheca; 21, female tergite eight; 22, female sternite eight. *Meotica exilis*: 23, median lobe of aedeagus in lateral view; 24, spermatheca.



sternite eight elongate and truncate apically with small median emargination, antecostal suture arcuate (Fig. 31); male and female tergites and sternites eight bearing strong and long macrosetae. The main external characters that may help in the identification of this species are as follows: *Dimetrota*-shaped body; forebody glossy; elytra yellowish and distinctly contrasting with the blackish remainder of the body; long and massive antennae; and extremely long setae on abdomen, pronotum, elytra, and mesoand metatibia.

Distribution

Atheta longicornis is a Palaearctic species known from Europe, Asia, North Africa, and

the Oriental region (Benick and Lohse 1974; Smetana 2004). Muona (1984) recorded this species for the first time in North America from California. We report this species for the first time from Canada (Nova Scotia and Quebec) as an adventive species. It is also recorded from Minnesota in the United States.

Bionomics

The species is usually found associated with dung and other rotting organic substrates. The North American specimens were captured in cow dung and on carrion. In Burnside, Nova Scotia, a specimen was collected on a dead pig buried within a mixed forest as part of a forensic entomology study (C. Cormier, unpublished data). This site is immediately adjacent to an industrial park and harbour port facilities. The adventive Palaearctic carabid Amara communis (Panzer) was also collected from the same site and the same pig (Majka 2005). The precise mechanism of introduction of these species is unknown, but activities associated with shipping traffic through the harbour are indicated. Mikkola and Lafontaine (1994) proposed that grass turf associated with shipping practices and adhering to shipping containers may have been responsible for the introduction of Palaearctic species of Lepidoptera. Possibly such mechanisms could apply to this introduction of A. longicornis, since this site is only 4 km from a major transatlantic container terminal.

Atheta (Thinobaena) vestita (Gravenhorst)

(Figs. 4, 32-38)

Aleochara vestita Gravenhorst 1806: 140.

As *Atheta* (*Thinobaena*): Bernhauer and Scheerpeltz 1926: 660; Benick and Lohse 1974: 217; Smetana 2004: 394.

Material examined

CANADA. Nova Scotia: Digby Co., Brier Island, Pond Cove, 22.vi.2003, rocky shore pitfall trap, J. Ogden, K. Goodwin (NSNR) 1 female. **New Brunswick:** Albert Co., Shepody N.W.A., 45°72′50″N, 64°66′51″W, 31.v.2004, in drift material (grass litter), on upper margin of sea beach, R.P. Webster (LFC) 1 male, 1 female, (RPWC) 1 male; Saint John, Dipper Harbour, Chance Harbour, decaying sea wrack on beaches (RPWC) 4 sex?.

Diagnosis

Atheta vestita may be distinguished from other Nearctic aleocharines by the following combination of characters: length 3.5–4.0 mm, body narrowly elongate (Fig. 4), head and pronotum distinctly narrower than elytra and abdomen, abdomen broadly arcuate laterally and broadest at mid-length (Fig. 4); uniformly dark brown with paler legs and basal antennal segment (Fig. 4); pubescence fine and sparse, dark brown to light brown, punctation fine; integument with strong isodiametric microsculpture; head convex with moderately sized eyes, about as wide as pronotum; antennal segments 5–10 moderately transverse (Fig. 4); pronotum two thirds as wide as elytra (Fig. 4); elytra subparallel and truncate posteriorly (Fig. 4); abdomen with deeply impressed basal tergites; median lobe of aedeagus with broadly arcuate tubus in lateral view, apical part narrow and rounded (Fig. 32); apical lobe of paramere short and moderately broad (Fig. 33); male tergite eight transverse, truncate apically, antecostal suture approximately straight (Fig. 34); male sternite eight transverse and rounded apically, antecostal suture arcuate (Fig. 35); spermatheca with short capsule and long and sinuate stem (Fig. 36); female tergite eight transverse, apex broadly rounded, antecostal suture approximately straight (Fig. 37); sternite eight transverse with median emargination, antecostal suture arcuate (Fig. 38).

Distribution

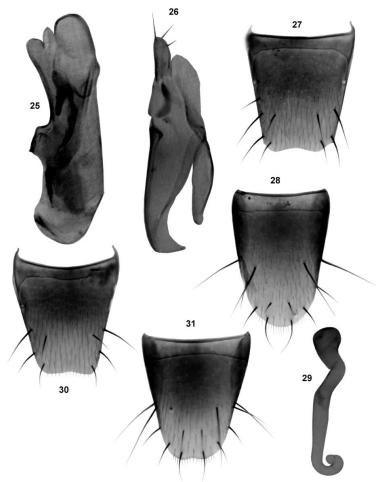
Atheta vestita is a Palaearctic species known from Western Europe (Benick and Lohse 1974; Smetana 2004). It is here reported for the first time from North America, from New Brunswick (Mary's Point) and Nova Scotia (Brier Island), Canada. It is an adventive species in North America that may have been introduced with drift material.

Bionomics

Atheta vestita was captured in decaying sea wrack on beaches and in drift material consisting of grass litter and amongst cobbles on the upper margin of an ocean beach. These are the same sites and the same habitat occupied by the recently described native species Atheta (Datomicra) acadiensis Klimaszewski and Majka (Klimaszewski and Majka 2007). Brier Island and the Shepody National Wildlife Area are located on the Bay of Fundy. This beachdrift microenvironment will be discussed later in some detail by Klimaszewski and Maika. While the preponderance of beetles that occupy this specialized microenvironment are native, adventive species such as the staphylinid Leptacinus intermedius Donisthorpe are found in this environment at the New Brunswick site.

The Shepody National Wildlife Area in New Brunswick, which includes the Mary's Point peninsula, was first settled by Acadians in the 1740s and later by British Loyalists in the 1780s. It was the location of an important stone quarry throughout the 19th century, with stone being shipped to many localities, and was adjacent to a shipbuilding site from the 1850s until 1899. These successive waves of settlement and

Figs. 25–31. Genital structures of *Atheta longicornis*: 25, median lobe of aedeagus in lateral view; 26, paramere; 27, male tergite eight; 28, male sternite eight; 29, spermatheca; 30, female tergite eight; 31, female sternite eight.



the extensive maritime traffic at the locality could have provided many opportunities for the introduction of *A. vestita*. Similar factors may apply to Brier Island (7 km \times 3 km), which was first visited and described by Champlain and DeMonts in 1604. Westport, the only town on the island, has an excellent harbour and in the 19th century was one of the foremost fishing stations in western Nova Scotia (Wilson 1900). Commercial fishing traffic to this area could have been responsible for the introduction of this species.

Dalotia coriaria (Kraatz)

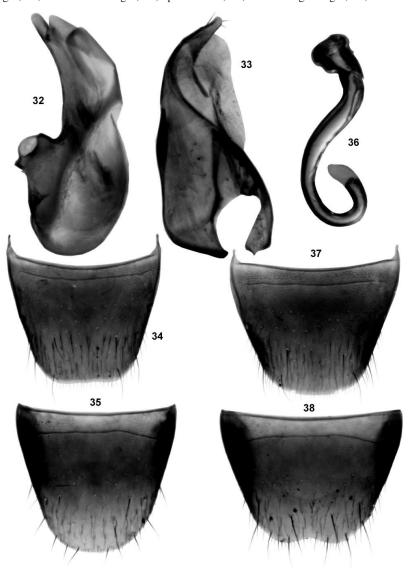
(Figs. 5, 39-45)

Homalota coriaria Kraatz 1856: 282.

- As Atheta (s. str.): Bernhauer and Scheerpeltz 1926: 640; Strand and Vik 1964: 330; Moore and Legner 1975: 357; Muona 1984: 230; Klimaszewski and Peck 1986: 239.
- As *Atheta* ("Mischgruppe I"): Benick and Lohse 1974: 202.
- As *Atheta*: Sivasubramaniam *et al.* 1997: 208. As *Xenota*: Seevers 1978: 247.
- As *Dalotia*: Gusarov 2003: 89 (extended list of synonyms).

Material examined

CANADA. Alberta: F.I.S. [Forest Insect Survey] 45 mi. SW Grande Prairie, 3.ix.1965, *Larix laricina*, 65A 1222–01 (NoFC) 1 male; same locality data, 24.viii.1965, 65A 1222–01 (NoFC) 1 male, 3 females; same locality data, 26.viii.1965, 65A 1222–01 (NoFC) 1 sex?.



Figs. 32–38. Genital structures of *Atheta vestita*: 32, median lobe of aedeagus in lateral view; 33, paramere; 34, male tergite eight; 35, male sternite eight; 36, spermatheca; 37, female tergite eight; 38, female sternite eight.

Diagnosis

Dalotia coriaria may be distinguished from other Nearctic aleocharines by the following combination of characters: length 2.1–2.8 mm, body compact, narrowly oval (Fig. 5), head slightly narrower than pronotum (Fig. 5); antennal segments 7–8 strongly transverse (Fig. 5); pronotum glossy, with shallow central impression, transverse and slightly narrower than elytra (Fig. 5); abdomen broadly arcuate laterally and broadest at mid-length (Fig. 5); head and abdomen dark brown and appendages, pronotum, and elytra light reddish brown (Fig. 5); pubescence fine and sparse, dark brown to light brown, punctation fine; head and pronotum with isodiametric microsculpture; abdomen with deeply impressed basal tergites (Fig. 5); median lobe of aedeagus with short and straight tubus in lateral view, apical part broad and rounded (Fig. 39); apical lobe of paramere short and moderately broad (Fig. 40); male tergite eight transverse and with distinct pattern of apical dentation, antecostal suture approximately straight (Fig. 41); male sternite eight transverse and rounded apically, antecostal suture approximately straight (Fig. 42);

© 2007 Entomological Society of Canada

spermatheca with spherical capsule subdivided medially, stem short and sinuate (Fig. 43); female tergite eight transverse, apex broadly truncated, antecostal suture approximately straight (Fig. 44); sternite eight transverse with apex broadly rounded, antecostal suture arcuate (Fig. 45).

Distribution

Dalotia coriaria is a cosmopolitan species that is adventive in many parts of the world, including North America. Sivasubramaniam *et al.* (1997) reported it in carrot fields in New Zealand. Klimaszewski and Peck (1986) recorded it from the Galapagos Islands, and Pace (1999) recorded it from Madagascar. Muona (1984) and Frank (1980) published records of this species from California and Florida. Gusarov (2003) recorded *D. coriaria* from Louisiana, New Jersey, and New York. We report this species for the first time from Canada in Alberta.

Bionomics

The species is common in various types of forest leaf litter and rotting organic materials (grass heaps, carrion, mushrooms, under bark, *etc.*). It is frequently collected while on the wing by flight-intercept traps and car nets.

Dinaraea angustula (Gyllenhal)

(Figs. 6, 46-52)

Aleochara angustula Gyllenhal 1810: 393. As Atheta (Dinaraea): Bernhauer and Scheerpeltz 1926: 623; Moore and Legner 1975: 354.

As *Dinaraea*: Benick and Lohse 1974: 116; Smetana 2004: 398.

Material examined

CANADA. Nova Scotia: Kings Co., Sheffield Mills, 22.vii.2002, pitfall trap, K. Neal (NSMC) 1 male. **Prince Edward Island:** Harrington, 25.viii.2000, pitfall trap in potato plot, M.E.M. Smith (NSMC) 1 female. **Quebec:** P. Downey, 23.v.1996 and 27.vi.1996, Luminoc 1 (LFC) 1 male, 1 female; Compton Co., Cookshire, SAB, Luminoc 2, 3.vi.1996, 96-3-0242, Downey R. Plantation (LFC) 1 female; same locality data: 13.v.1996, Luminoc 1 (LFC) 1 sex?; 23.v.1996, Luminoc 4 (LFC) 1 sex?; 8.vii.1996, Luminoc 5 (LFC) 1 sex?. **Alberta:** Lacombe, Agriculture Canada Station, 52°28'N, 113°44'W, 20.vii.2001, pitfall group experiment 53, Canada plots, harvested in 2001, July 20-107/119, J. Broatch (LFC) 2 females.

Diagnosis

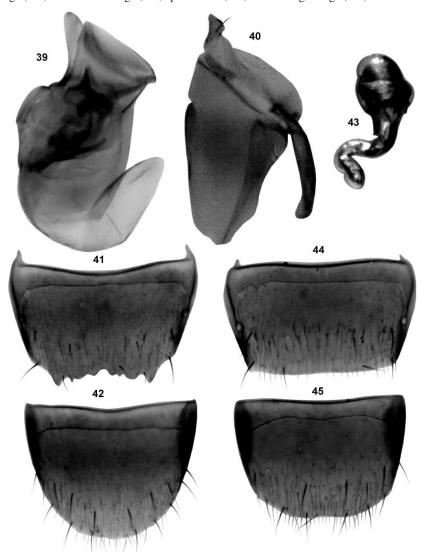
Dinaraea angustula may be distinguished from other Nearctic aleocharines by the following combination of characters: length 3.0-3.7 mm, body narrowly subparallel (Fig. 6), head slightly narrower than pronotum (Fig. 6); antennal segments 7-10 moderately transverse (Fig. 6); pronotum transverse, about one fifth wider than long and slightly narrower than elytra (Fig. 6); abdomen subparallel (Fig. 6); head, pronotum, and abdomen dark brown, elytra yellow - light brown and appendages light brown (Fig. 6); punctation on forebody fine and dense (Fig. 6); pubescence fine, moderately dense, dark brown to light brown (Fig. 6); integument with distinct isodiametric microsculpture; abdomen with deeply impressed basal tergites (Fig. 6); median lobe of aedeagus with short and straight tubus in lateral view, apical part broad and apex slightly projecting ventrad (Fig. 46); apical lobe of paramere short and moderately broad (Fig. 47); male tergite eight transverse and with distinct pattern of apical dentation, antecostal suture approximately straight (Fig. 48); male sternite eight transverse and rounded apically, antecostal suture approximately straight (Fig. 49); spermatheca with club-shaped capsule and elongate stem, slightly sinuate and looped posteriorly (Fig. 50); female tergite eight transverse, apex broadly truncated, antecostal suture approximately straight (Fig. 51); sternite eight transverse with apex broadly rounded, antecostal suture arcuate (Fig. 52).

Distribution

Dinaraea angustula is a Palaearctic species known from Europe and Asia (eastern and western Siberia) (Smetana 2004). Moore and Legner (1975) recorded *D. angustula* from New York, and Muona (1984) recorded it from California. We report this species for the first time from Canada in Nova Scotia, Prince Edward Island, Quebec, and Alberta.

Bionomics

In Canada, adults were captured in pitfall and Luminoc[®] pitfall-light traps. In contrast to most other species of the genus, *D. angustula* is usually not corticolous but is epigeic in mostly unforested habitats, especially arable land. The



Figs. 39–45. Genital structures of *Dalotia coriaria*: 39, median lobe of aedeagus in lateral view; 40, paramere; 41, male tergite eight; 42, male sternite eight; 43, spermatheca; 44, female tergite eight; 45, female sternite eight.

specimen from Prince Edward Island was collected in a potato field, while the Nova Scotia record is from a site adjacent to agricultural land. Both sites are situated in areas of intensive agriculture.

Comments

Lohse (*in* Lohse *et al.* 1990) described *D. borealis* from a single female in northern Quebec. Females of this genus have less distinctive genital features than males and are less reliable for specific identification. It is possible that *D. borealis* is synonymous with the adventive *D. angustula*, but without males from the type locality it would be difficult to arrive at a definitive conclusion.

Nehemitropia lividipennis (Mannerheim)

(Figs. 7, 53-59)

Oxypoda lividipennis Mannerheim 1830: 79. As *Acrotona sordida* (Marsham): Muona 1984: 230.

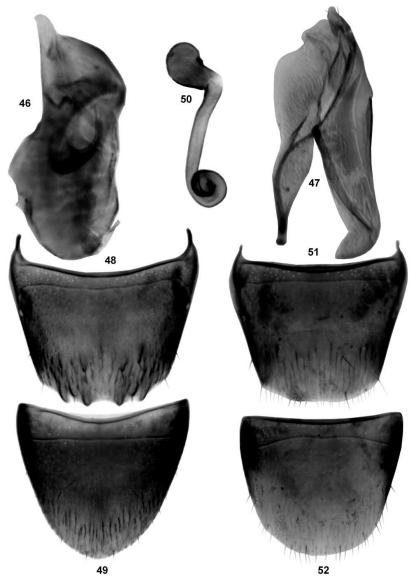
As *Nehemitropia sordida* (Mannerheim): Benick and Lohse 1974: 103.

- As *Coprothassa sordida* (Marsham): Moore and Legner 1975: 374.
- As Atheta sordida: Sivasubramaniam et al. 1997: 208.
- As *Nehemitropia lividipennis*: Smetana 2004: 412 (list of synonyms).

Material examined

CANADA. New Brunswick: Kouchibouguac N.P. (46°51'30"N, 64°58'30"W), 21.ix.1977, Campbell and Smetana, Code 6013G (CNC) 1 male, 1 female, 5 sex?. Nova Scotia: Cumberland Co., Oxford, 13.viii.1988, UV light trap, E. Georgeson (NSPM) 1 sex?. Prince Edward Island: Oueens Co., Trout River, 28.vi.2003, horse dung, C.G. Majka (CGMC) 1 sex?. Quebec: Bergeronnes, sag. (48°20'00"N, 69°35'00"W), 30.ix.1981, Claude Chantal male; Cap-Rouge, Portneuf (CNC) 1 (46°45′05″N, 71°20′40″Ŵ), 6.v.1959, J.C. Aubé (CNC) 4 sex?; 3.ix.1973, Claude Chantal (CNC) sex?; Dorval (45°26′50″N, 1 73°45'15"W), 11-26.ix.1985, abandoned field, baited with rotting artificial insect diet, L. LeSage (CNC) 1 sex?; Gaspé, Mont Jacques-Cartier (48°59′26″N, 65°56′33″W), 24.vii.1985, caribou dung, Génier and Klimaszewski (CNC) 11 sex?; Île Madame, Mont. [?], 16.viii.1960, J.C. Aubé (CNC) 1 sex?; Champlain, Lac Normand [?], 3.ix.1969, Claude Chantal (CNC) 1 female; Montréal 73°39′00″W), (45°31′00″N, 27.viii.1968. 30.ix.1968, 13.x.1968, E.J. Kiteley No. 582 (CNC) 4 sex?; same data except 21.viii.1966, E.J. Kiteley No. 476 (CNC) 1 sex?; 22.vii.1976, horse droppings, E.J. Kiteley (CNC) 1 female; 29.vii.1977, UV light trap, E.J. Kiteley (CNC) 1 sex?; Montréal, Côte-des-Neiges (45°29'00"N, 73°37'00"W), 23.ix.1987, cemetery, A. Smetana (CNC) 7 sex?; Montréal, Mont-Royal (45°31'00"N, 73°39'00"W), 23.ix.1987, rotting vegetation, L. LeSage (CNC) 2 sex?; same data except ex detritus, 3 sex?; Sainte-Croix (46°37'00"N, 71°44'00"W), 22.viii.1964, J.C. Aubé (CNC) 1 sex?; Saint-Gédéon (48°30'00"N, 71°46'00"W), 19.x.1968, Claude Chantal (CNC) 1 male, 2 females; Venise P.O., 45°45'N, 73°08'W, ix.1972, Dondale and Redner (CNC) 1 sex?. Ontario: Britannia Hts. (45°21'00"N, 75°48'00"W), 17.ix.1957, S.D. Hicks (CNC) 2 sex?; Hamilton (44°03'00"N, 78°14'00"W), 18.vi.1980, 1.vi-28.vii.1981, M. Sanborne (CNC) 2 sex?; Marmora (44°32'00"N, 77°40'00"W), 31.vii.1952, J.R. Vockeroth (CNC) 1 sex?; Ottawa (45°16'00"N, 75°45'00"W), 12.ix.1912, (CNC) 1 sex?; vi.1970, E.C. Becker (CNC) 1 sex?; 2.vii.1982, cattle dung, L. LeSage (CNC) 4 sex?; Ottawa-Beaulieu (44°22'00"N, 75°57'00"W), 7.vii.1912, 15.viii.1912, (CNC) 2 Ottawa-Kanata (45°18′00″N, sex?; 75°55'00"W), 25.v.1979, A. and Z. Smetana (CNC) 13 sex?; Prince Edward Co. (44°00′00″N, 77°15′00″W), 6.iv.1919, 3.x.1921, 24.x.1926, 30.iii.1952, J.F. Brimley (CNC) 10 sex?; Rondeau Pk. (42°19'00"N, 81°51'00"W), 2-13.vii.1985, in open marsh, Int. Trap 1, L. LeSage and A. Woodliffe (CNC) 2 sex?; same data except 7-19.viii.1985, 1 sex?; 14.vi-2.vii.1985, 1-9.viii.1985, in maple beech forest, Int. Trap 2, 1 female, 2 sex?; 13-22.vii.1985, 9.viii.1985, at edge of oak forest, Int. Trap 3, 2 sex?; 2-13.vii.1985, 6-14.vi.1985, 13-22.vii.1985, 22-31.vii.1985, 1-9.viii.1985, 9-17.viii.1985, 1-5.ix.1985, on sandy beach at edge of oak forest, Int. Trap 5, 3 males, 3 females, 23 sex?; 15.vii.1985, P.A. Woodliffe (CNC) 1 sex?. UNITED STATES. Massachusetts (bounding coordinates: long -73.68 lat 41.06; long -69.75 lat 43.07): Northampton, 7.vi.1969, 30.vi.1971, G.J. Kiteley, Nos. 582, 655 (CNC) 2 sex?; same data except 7.viii.1973, E.J. Kiteley, 1 sex?; 1.ix.1980, sifting pile of dead grass, E.J. Kiteley, No. 829, 1 sex?. Minnesota: Elk River (long -93.5669 lat 45.3039), 15.viii.1959, E.J. Kiteley, No. 217 (CNC) 1 sex?. New Mexico: Alomogordo [?], 6 mi. E, 6000', 23.vii.1973, J.M. Campbell (CNC) 1 sex?. Nebraska: Colfax Co. (bounding coordinates: long -97.27 lat 41.36; long -96.88 lat 41.76), 4 mi. W, 4 mi. S of Schuyler, 28.ii.1992, under board in pasture close to water's edge, D. Schmidt (CNC) 1 sex?. New York: Chautauqua Co. (bounding coordinates: long -79.8 lat 41.96; long -79.02 lat 42.75), iii.1968, 17.iv.1969, ex nest of Microtus pennsylvanicus, A.H. Benton (CNC) 10 sex?; Chautauqua Co., Lake Shore, Sheriden [?], ii.1968, ex nest of Microtus pennsylvanicus, A.H. Benton (CNC) 5 sex?; 1.iv.1968, Lake Shore [?], ex nest, M. pennsylvanicus, A.H. Benton (CNC) 1 sex?; same data except Rt. 5, 13 sex?. Pennsylvania: Fulton Co. (bounding coordinates: long -78.41 lat 39.7; long -77.84 lat 40.19), Cowan Gap St. Pk., 26–28.v.1981, oak forest, UV trap, S. Peck (CNC) 1 sex?. Vermont: Westmore (long -72.0553 lat 44.7714), 18.viii.1964, E.J.

Figs. 46–52. Genital structures of *Dinaraea angustula*: 46, median lobe of aedeagus in lateral view; 47, paramere; 48, male tergite eight; 49, male sternite eight; 50, spermatheca; 51, female tergite eight; 52, female sternite eight.



Kiteley, No. 98 (CNC) 1 sex ?; Nos. 261, 262 (CNC) 2 sex?.

Diagnosis

Nehemitropia lividipennis may be distinguished from other Nearctic aleocharines by the following combination of characters: length 3.0–3.8 mm, body narrowly oval (Fig. 7), head nearly half as wide as pronotum (Fig. 7); antennal segments 5–10 quadrate or slightly elongate (Fig. 7); pronotum transverse, about one third wider than long and slightly narrower than elytra (Fig. 7); abdomen tapering posteriorly (Fig. 7); head, pronotum, and abdomen dark brown, elytra yellow – light brown with dark brown area near scutellum, appendages light brown (Fig. 7); punctation on forebody fine and dense (Fig. 7); pubescence fine, moderately dense, dark brown to light brown (Fig. 7); integument of forebody with indistinct microsculpture; abdomen with deeply impressed basal tergites (Fig. 7); median lobe of aedeagus with long and sinuate tubus in lateral view, apical part rounded (Fig. 53); apical lobe of

paramere moderately long and narrowed apically, bearing long apical macrosetae (Fig. 54); male tergite eight about as long as wide, apex slightly emarginated, antecostal suture approximately straight (Fig. 55); male sternite eight elongate and rounded apically, antecostal suture slightly sinuate (Fig. 56); spermatheca with small, irregularly shaped capsule and broad, Sshaped stem (Fig. 57); female tergite eight about as long as wide, apex slightly emarginate, antecostal suture approximately straight (Fig. 58); sternite eight slightly elongate with apex emarginated, antecostal suture sinuate (Fig. 59). Tergites and sternites eight of both sexes bearing strong macrosetae. Nehemitropia lividipennis bears superficial resemblance to some species of Oxypoda, e.g., O. convergens Casey, but it may be readily separated from this and other species especially by its yellowishbrown and very compact antennae with almost contiguous and cylindrical segments and by the relatively shorter metatarsomere I, which is shorter than the combined length of metatarsomeres I and II in other species.

Distribution

Nehemitropia lividipennis is a cosmopolitan species known from the Palaearctic region: Europe, North Africa, Asia (Smetana 2004), New Zealand (Sivasubramaniam *et al.* 1997), and North America (New York, Michigan, Louisiana, Texas, California, and an unspecified record from Canada) (Moore and Legner 1975). We report this species for the first time from New Brunswick, Nova Scotia, Prince Edward Island, Quebec, and Ontario in Canada, and from Massachusetts, Pennsylvania, Vermont, Minnesota, Nebraska, and New Mexico in the United States.

Bionomics

In North America, adults of *N. lividipennis* were captured in an open abandoned field using traps baited with artificial insect diet, in unspecified organic debris, in dead grass, in caribou, horse, and cattle dung, in intercept traps set in open marsh, maple–beech forest, and the edge of oak forest, under a board in open pasture, in a nest of *Microtus pennsylvanicus* (Ord), and in a UV trap.

III. Tribe Homalotini Heer

Homalota plana (Gyllenhal)

(Figs. 8, 60-68)

Aleochara plana Gyllenhal 1810: 402.

As *Homalota*: Benick and Lohse 1974: 38; Moore and Legner 1975: 434; Seevers 1978: 167; Smetana 2004: 448.

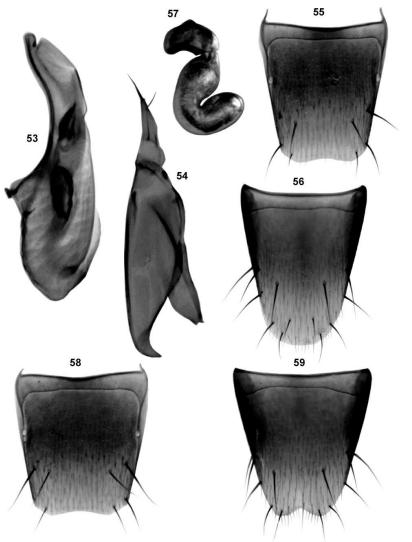
Material examined

CANADA. Nova Scotia: Point Pleasant Park, Halifax Co., 27.iii.2002, 20.iv.2002, 4.v.2002, 1.xii.2002, 30.iii.2003 (3 specimens), under bark: *Pinus strobus*, C.G. Majka, CGMC; Point Pleasant Park, Halifax Co., 4.v.2002, under bark: *Picea rubens*, C.G. Majka, CGMC. **New Brunswick:** Carleton Co., Richmond, near Hovey Hill Protected Area, 46.1155°N, 67.7631°W, 10.v.2005, clear-cut (mixed forest), under bark of *Populus* sp., R.P. Webster (LFC) 1 male.

Diagnosis

Homalota plana may be distinguished from other Nearctic aleocharines by the following combination of characters: length 3.0-3.3 mm, body flattened, narrowly subparallel (Fig. 8), head almost as wide as pronotum (Fig. 8); antennal segments 5-10 transverse (Fig. 8); pronotum transverse, broadest in apical third, slightly narrower than elytra (Fig. 8); abdomen broadly arcuate laterally (Fig. 8); body uniformly dark brown with appendages and central part of elytra slightly paler and appearing rustbrown; punctation on forebody coarse and dense (Fig. 8); pubescence fine, dense, dark brown to light brown (Fig. 8); integument of forebody with strong isodiametric microsculpture; abdomen with deeply impressed basal tergites (Fig. 8); median lobe of aedeagus with moderately long and almost straight tubus in lateral view, apex slightly hooked (Fig. 60); apical lobe of paramere broad and bearing two long subapical macrosetae (Figs. 61, 62); male tergite eight transverse, apex slightly emarginated, subapical part weakly sclerotized and forming lighter area, antecostal suture approximately straight (Fig. 63); male sternite eight transverse and rounded apically, antecostal suture slightly sinuate (Fig. 64); spermatheca with tubular, sac-shaped capsule (Figs. 65, 66); female tergite eight transverse, apex truncate, antecostal suture approximately straight

Figs. 53–59. Genital structures of *Nehemitropia lividipennis*: 53, median lobe of aedeagus in lateral view; 54, paramere; 55, male tergite eight; 56, male sternite eight; 57, spermatheca; 58, female tergite eight; 59, female sternite eight.



(Fig. 67); sternite eight transverse with apex rounded, antecostal suture sinuate and pointed medially (Fig. 68).

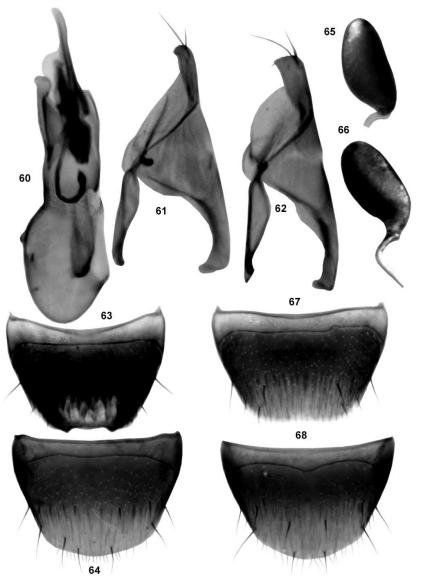
Distribution

Homalota plana is a Palaearctic species recorded from Europe, North Africa, Asia (including eastern and western Siberia), and North America (Smetana 2004). Moore and Legner (1975) reported it from the following states in the United States: Alaska, Washington, Idaho, California, Arizona, New York, Florida, Indiana, and Texas. Majka and Klimaszewski (2004) and Klimaszewski *et al.* (2004) reported it from Nova Scotia without drawing attention to the fact that these specimens represented the first records for Canada. We also report this species from New Brunswick.

Bionomics

Homalota plana regularly co-occurs under the bark of white pine, *Pinus strobus* L., with the rove beetles *Leptusa jucunda* Klimaszewski and Majka and *Phloeocharis subtilissima* in Point Pleasant Park, Nova Scotia. Adults are present in the subcortical environment during late fall, winter, and early spring (1 December to 4 May). On sunny days during the winter this

Figs. 60–68. Genital structures of *Homalota plana*: 60, median lobe of aedeagus in lateral view; 61, 62, paramere; 63, male tergite eight; 64, male sternite eight; 65, 66, spermatheca; 67, female tergite eight; 68, female sternite eight.



environment rapidly warms, and adults are active under the bark. The suite of co-occurring beetles and the bionomics of this group are discussed more fully in Majka and Klimaszewski (2004) and Klimaszewski *et al.* (2004).

It is also worth noting, in relation to possible modes of introduction, that *H. plana* is found in Point Pleasant Park in the company of *P. subtilissima*, *Cephennium gallicum* Ganglbauer (Scydmaenidae), *Dromius fenestratus* (Fabr.) (Carabidae), *Tetropium fuscum* (Fabr.) (Cerambycidae), and *Scymnus suturalis* Thunberg (Coccinellidae); all are adventive Palaearctic species associated with conifers and (or) subcortical coniferous environments. All of these species, with the possible exception of *S. suturalis*, are known to have been introduced into North America through the port of Halifax. Majka and Klimaszewski (2004) proposed that they may have been introduced to the continent in association with the planting of tree-nursery stock. Prior to 1965, quarantine restrictions on the import of soil into Canada were not in effect, so nursery stock imported from Europe could have had insects in the soil (Spence and Spence 1988). *Homalota plana* may have arrived in Nova Scotia in this way.

In New Brunswick, one specimen was captured from under the bark of *Populus* sp. in a clear-cut of mixed forest.

Discussion

Atlantic Canada, where many of these new records originate, has long been recognized as a point of entry for many exotic species of beetles into North America. Brown (1940, 1950, 1967) reported 76 Palaearctic species from Atlantic Canada and Lindroth (1954, 1955, 1957, 1963) treated this topic extensively and reported many species of Palaearctic Carabidae. Hoebeke and Wheeler (1996*a*, 1996*b*, 2000, 2003), Wheeler and Hoebeke (1994), Johnson (1990), Majka and Klimaszewski (2004), and Majka *et al.* (2006) have reported many additional adventive species and new ones continue to be found.

Despite the extensive interest in exotic species, relatively little attention has been paid to adventive Staphylinidae, and even less to the Aleocharinae. Consequently the present work seeks in some measure to address this imbalance. It is becoming increasingly clear that, as is the case with better-investigated groups Coccinellidae, Chrysomelidae, (Carabidae, Curculionidae), there are many adventive aleocharines that have been introduced into Canada, particularly in the Atlantic region. Recent concerns and eradication programs with respect to invasive, adventive Coleoptera such as T. fuscum, Popillia japonica Newman (Scarabaeidae), and Meligethes viridescens (Fabr.) (Nitidulidae) in the Maritime Provinces indicate the need for ongoing monitoring programs to ensure that adventive species can be recognized and detected and that their spread can be monitored.

The impact of exotic aleocharines on native biota has not been investigated. However, there is the possibility of competition with native species resulting in negative consequences. In general, the environmental impact of non-native arthropods has received little attention compared with the economic impact of plant pests. The presence of at least 300 species of arthropods (mainly Coleoptera) and spiders in epigeic communities in Canada suggests that the chances of negative consequences for native fauna are high. Assessment of the environmental impact of nonnative biota, especially arthropods, requires some focused attention in Canada to understand the implications for native biodiversity.

Finally, we stress the importance of taxonomic research for addressing issues concerning exotic species. As many species inadvertently introduced into Canada have close relatives within our native fauna, it is difficult or impossible for non-specialists to identify exotic introductions as such because appropriate identification tools, e.g., keys and illustrations, are not available or are difficult to obtain. Detection and identification of exotic species require the expertise of professional taxonomists with specialized knowledge of our native fauna and some familiarity with related taxa in other regions of the world. The accurate and rapid identification of exotic biota to species level allows one to readily tap into the available global information resources to retrieve information that is relevant to assessing the risk to Canadian resources.

Acknowledgements

The first author thanks G. Daoust (LFC) for supporting this project under the Canadian Forest Service Biodiversity Network. We appreciate the assistance of P. Cheers (LFC) for editing, D. Paquet (LFC) for formatting the manuscript, and C. Cormier (Saint Mary's University, Nova Scotia) and J. Ogden (Nova Scotia Department of Natural Resources) for making specimens available. C. Majka thanks his colleagues A. Hebda and C. Ewing for their support and acknowledges the assistance of a research grant from the Nova Scotia Museum.

References

- Ashe, J.S. 2001. Keys to the tribes and genera of Nearctic Aleocharinae. *In* American beetles. 1. Archostemata, Myxophaga, Adephaga, Polyphaga: Staphyliniformia. *Edited by* R.H. Arnett and M.C. Thomas. CRC Press LLC, Boca Raton, Florida. pp. 299–374.
- Assing, V. 1999. A revision of *Ilyobates* Kraatz, 1856 (Coleoptera: Staphylinidae, Aleocharinae, Oxypodini). Beitraege zur entomologie, **49**: 295– 342.
- Beggs, J. 2001. The ecological consequences of social wasps (*Vespula* spp.) invading an ecosystem that has an abundant carbohydrate resource. Biological Conservation, **99**: 17–28.
- Beggs, J.R., Harris, R.J., and Read, P.E.C. 1996. Invasion success of the wasp parasitoid *Sphecophaga vesparum vesparum* (Curtis) in New Zealand. New Zealand Journal of Zoology, 23: 1–9.

- Benick, G., and Lohse, G.A. 1974. Tribus: Callicerini (Atheta). In Die Käfer Mitteleuropas. Band 5: Staphylinidae II (Hypocyphtinae und Aleocharinae) Pselaphidae. Edited by H. Freude, K.W. Harde, and G.A. Lohse. Goecke & Evers Verlag, Krefeld, Germany. pp. 72–221.
- Bernhauer, M. 1909. Neue Aleocharini aus Nordamerika. (Col.) (4. Stück.). Deutsche Entomologische Zeitschrift, 1909: 515–528.
- Bernhauer, M., and Scheerpeltz, O. 1926. Coleopterorum Catalogus, 82, Staphylinidae 6. W. Junk, Berlin. pp. 499–988.
- Brown, W.J. 1940. Notes on the American distribution of some species of Coleoptera common to the European and North American continents. The Canadian Entomologist, **72**: 65–78.
- Brown, W.J. 1950. The extralimital distribution of some species of Coleoptera. The Canadian Entomologist, 82: 197–205.
- Brown, W.J. 1967. Notes on the extralimital distribution of some species of Coleoptera. The Canadian Entomologist, 99: 85–93.
- Campbell, J.M., and Davies, A. 1991. Family Staphylinidae. Rove beetles. *In* Checklist of beetles of Canada and Alaska. *Edited by* Y. Bousquet. Publication 1861/E, Agriculture Canada, Ottawa, Ontario. pp. 86–124.
- Casey, T.L. 1911. New American species of Aleocharinae and Myllaeninae. Memoirs on the Coleoptera 2. The New Era Printing Co., Lancaster, Pennsylvania.
- Downie, N.M., and Arnett, R.H. 1996. The beetles of northeastern North America. Vol. 1. Sandhill Crane Press, Gainesville, Florida.
- Fenyes, A. 1920. Coleoptera. Fam. Staphylinidae, subfam. Aleocharinae. *In* Genera Insectorum, 173 B. L. *Edited by* P. Wytsman. Desmet-Verteneuil, Bruxelles.
- Frank, J.H. 1980. Atheta coriaria (Kraatz) (Aleocharinae) and Sunius confluentus (Say) (Paederinae) in Florida (Coleoptera, Staphylinidae). The Coleopterists Bulletin, 34: 388.
- Gravenhorst, J.L.C. 1802. Coleoptera Microptera Brunsvicensia nec non exoticorum extant in collectionibus entomologorum Brunsvicensium in genera familias et species distribuit. Carolus Reichard, Brunsvigae.
- Gravenhorst, J.L.C. 1806. Monographia Coleopterorum Micropterorum. Henricus Dieterich, Gottingae.
- Gusarov, V.I. 2002. A revision of Nearctic species of the genus *Geostiba* Thomson, 1858 (Coleoptera: Staphylinidae: Aleocharinae). Zootaxa, 81: 1–88.
- Gusarov, V.I. 2003. Revision of some types of North American aleocharines (Coleoptera: Staphylinidae: Aleocharinae), with synonymic notes. Zootaxa, **353**: 1–134.
- Gyllenhal, L. 1810. Insecta Suecica descripta. Classis I. Coleoptera sive Eleuterata. 1(2): xix + [1] + 660 pp. F.J. Leverentz, Scaris.

- Hemachandra, K.S., Holliday, N.J., Klimaszewski, J., Mason, P.G., and Kuhlmann, U. 2005. Erroneous records of *Aleochara bipustulata* from North America: an assessment of the evidence. The Canadian Entomologist, **137**: 182–187.
- Hoebeke, E.R. 1985. A revision of the rove beetle tribe Falagriini of America north of Mexico. Journal of the New York Entomological Society, 93: 913–1018.
- Hoebeke, E.R., and Wheeler, A.G. 1996a. Meligethes viridescens (F.) (Coleoptera: Nitidulidae) in Maine, Nova Scotia, and Prince Edward Island: diagnosis, distribution, and bionomics of a Palaearctic species new to North America. Proceedings of the Entomological Society of Washington, 98: 221–227.
- Hoebeke, E.R., and Wheeler, A.G. 1996b. Adventive lady beetles (Coleoptera: Coccinellidae) in the Canadian Maritime Provinces, with new eastern U.S. records of *Harmonia quadripunctata*. Entomological News, **107**: 281–290.
- Hoebeke, E.R., and Wheeler, A.G., Jr. 2000. *Telmatophilus typhae* (Fallén) (Coleoptera: Cryptophagidae), a Palaearctic cattail specialist established in the Canadian Maritime Provinces. Proceedings of the Entomological Society of Washington, **102**: 398–402.
- Hoebeke, E.R., and Wheeler, A.G., Jr. 2003. Sphaeroderma testaceum (F.) (Coleoptera: Chrysomelidae), a Palaearctic flea beetle new to North America. Proceedings of the Entomological Society of Washington, **105**: 990–994.
- Horion, A.D. 1967. Faunistik der Mitteleuropäischen Käfer. Band XI: Staphylinidae. Teil 3: Habrocerinae bis Aleocharinae (ohne subtribus Athetae). P.C.W. Schmidt, Überlinden–Bodensee.
- Howden, H.F., Martin, J.E.H., Bousfield, E.L., and McAllister, D.E. 1970. Fauna of Sable Island and its zoogeographic affinities. National Museum of Natural Sciences (Ottawa) Publications in Zoology, 4.
- Johnson, P.J. 1990. Notes on the naturalization of two species of European Byrrhidae (Coleoptera) in North America. Journal of the New York Entomological Society, 98: 434–440.
- Klimaszewski, J. 1979. A revision of the Gymnusini and Deinopsini of the world. Coleoptera: Staphylinidae, Aleocharinae. Agriculture Canada Monograph, 25: 1–169.
- Klimaszewski, J. 1984. A revision of the genus *Aleochara* Gravenhorst of America north of Mexico (Coleoptera: Staphylinidae, Aleocharinae). Memoirs of the Entomological Society of Canada, **129**: 3–211.
- Klimaszewski, J. 2000. Diversity of the rove beetles in Canada and Alaska (Coleoptera Staphylinidae). Mémoires de la Société royale belge d'Entomologie, **39**: 3–126.
- Klimaszewski, J., and Majka, C.G. 2007. Two new *Atheta* species (Coleoptera, Staphylinidae, Aleo-charinae) from eastern Canada: taxonomy,

bionomics, and distribution. The Canadian Entomologist, **139**: 45–53.

- Klimaszewski, J., and Peck, S.B. 1986. A review of the cavernicolous Staphylinidae (Coleoptera) of eastern North America: Part I. Aleocharinae. Quaestiones Entomologicae, 22: 51–113.
- Klimaszewski, J., and Winchester, N.N. 2002. Aleocharine rove beetles (Coleoptera Staphylinidae) of the ancient Sitka spruce forest on Vancouver Island, British Columbia, Canada. Mémoires de la Société royale belge d'Entomologie, **40**: 3–126.
- Klimaszewski, J., Pelletier, G., Germain, C., Hébert, C., Humble, L.M., and Winchester, N.N. 2001. Diversity of *Placusa* (Coleoptera: Staphylinidae, Aleocharinae) in Canada, with descriptions of two new species. The Canadian Entomologist, **133**: 1– 47.
- Klimaszewski, J., Maus, C., and Gardiner, A. 2002*a*. The importance of tracking introduced species: new records of athetine rove beetles from South Atlantic Inaccessible Island (Coleoptera, Staphylinidae, Aleocharinae). The Coleopterists Bulletin, **56**: 481–490.
- Klimaszewski, J., Pelletier, G., and Sweeney, J. 2002b. Genus *Tinotus* (Coleoptera: Staphylinidae, Aleocharinae) from America north of Mexico: review of the types, distribution records, and key to species. The Canadian Entomologist, **134**: 281–298.
- Klimaszewski, J., Pelletier, G., and Majka, C. 2004. A revision of Canadian *Leptusa* Kraatz (Col., Staphylinidae, Aleocharinae): new species, new distribution records, key and taxonomic considerations. Belgian Journal of Entomology, 6: 3–42.
- Klimaszewski, J., Sweeney, J., Price, J., and Pelletier, G. 2005. Rove beetles (Coleoptera: Staphylinidae) in red spruce stands, eastern Canada: diversity, abundance, and descriptions of new species. The Canadian Entomologist, **137**: 1–48.
- Klimaszewski, J., Pelletier, G., Germain, C., Work, T., and Hébert, C. 2006. Review of *Oxypoda* species in Canada and Alaska (Coleoptera, Staphylinidae, Aleocharinae): systematics, bionomics, and distribution. The Canadian Entomologist, **138**: 737–852.
- Kraatz, G. 1856. Naturgeschichte der Insecten Dutschlands. Erste Abteilung. Coleoptera. 2. Lief. 1–2. Verlag der Nicolaischen Buchhandlung, Berlin. pp. 1–376.
- Lindroth, C.H. 1954. Carabid beetles from Nova Scotia. The Canadian Entomologist, 86: 299–310.
- Lindroth, C.H. 1955. The carabid beetles of Newfoundland. Opuscula Entomologica Supplementum, 12.
- Lindroth, C.H. 1957. The faunal connections between Europe and North America. Almqvist & Wiksell, Stockholm, Sweden.

- Lindroth, C.H. 1963. The fauna history of Newfoundland illustrated by carabid beetles. Opuscula Entomologica Supplementum, 23.
- Lohse, G.A., and Smetana, A. 1985. Revision of the types of species of Oxypodini and Athetini (*sensu* Seevers) described by Mannerheim and Mäklin from North America (Coleoptera: Staphylinidae). The Coleopterists Bulletin, **39**: 281–300.
- Lohse, G.A., Klimaszewski, J., and Smetana, A. 1990. Revision of Arctic Aleocharinae of North America (Coleoptera: Staphylinidae). The Coleopterists Bulletin, 44: 121–202.
- Maerz, J.C., Karuzas, J.M., Madison, D.M., and Blossey, B. 2005. Introduced invertebrates are important prey for a generalist predator. Diversity and Distributions, 11: 83–90.
- Majka, C.G. 2005. The Palaearctic species *Bembidion femoratum* Sturm and *Amara communis* (Panzer) (Coleoptera: Carabidae): new records and notes on modes of introduction to North America. The Canadian Entomologist, **137**(5): 532–538.
- Majka, C., and Klimaszewski, J. 2004. *Phloeocharis* subtilissima Mannerheim (Staphylinidae: Phloeocharinae) and *Cephennium gallicum* Ganglbauer (Scydmaenidae) new to North America: a case study in the introduction of exotic Coleoptera to the port of Halifax, with new records of other species. Zootaxa, **781**: 1–15.
- Majka, C.G., Klimaszewski, J., and Luff, R.F. 2006. New Coleoptera records from owl nests in Nova Scotia, Canada. Zootaxa, 1194: 33–47.
- Mannerheim, C.G. 1830. Précis d'un nouvel arrangement de la famille des brachélytres de l'ordre des insectes coléoptères. St. Petersburg.
- Mikkola, K., and Lafontaine, J.D. 1994. Recent introductions of riparian noctuid moths from the Palaearctic region to North America, with the first report of *Apamea unamis* (Hübner) (Noctuidae: Amphipyrinae). Journal of the Lepidopterists' Society, **48**(2): 121–127.
- Moore, I., and Legner, E.F. 1975. A Catalogue of the Staphylinidae of America north of Mexico (Coleoptera). University of California Division of Agricultural Sciences Special Publication No. **3015**: 1–514.
- Muona, J. 1979. The aleocharinae types of Mulsant & Rey (Coleoptera, Staphylinidae) I. Suomen Hyönteistieteellinen Aikakauskirja, **45**: 47–48.
- Muona, J. 1984. Review of Palaearctic Aleocharinae also occurring in North America (Coleoptera: Staphylinidae). Entomologica Scandinavica, **15**: 227–231.
- Muona, J. 1991. The North European and British species of the genus *Meotica* Mulsant & Rey (Coleoptera, Staphylinidae). Deutsche entomologische Zeitschrift N.F., **38**: 225–246.
- Pace, R. 1999. Insectes Coléoptères Staphylinidae Aleocharinae. Faune de Madagascar, Paris, 89: 1– 261.

© 2007 Entomological Society of Canada

74

- Redtenbacher, L. 1849. Fauna Austriaca. Die Käfer. Nach der analytischen Methode bearbeited. C. Gerold, Wien. xxvii + 883 pp.
- Seevers, C.H. 1951. A revision of the North American and European staphylinid beetles of the subtribe Gyrophaenae (Aleocharinae, Bolitocharini). Fieldiana: Zoology, **32**: 659–762.
- Seevers, C.H. 1978. A generic and tribal revision of the North American Aleocharinae (Coleoptera: Staphylinidae). Fieldiana: Zoology, 71: i–vi, 1– 289.
- Sivasubramaniam, W., Wratten, S.D., and Klimaszewski, J. 1997. Species composition, abundance, and activity of predatory arthropods in carrot fields, Canterbury, New Zealand. New Zealand Journal of Zoology, 24: 205–212.
- Smetana, A. 2004. Subfamily Aleocharinae Fleming, 1921: 353–494. I. Catalogue of Palaearctic Coleoptera. Vol. 2. *Edited by* I. Löbl and A. Smetana. Apollo Books, Stenstrup, Denmark.
- Spence, J.R., and Spence, D.H. 1988. Of groundbeetles and men: introduced species and the synanthropic fauna of western Canada. Memoirs of the Entomological Society of Canada, **144**: 151–168.
- Strand, A., and Vik, A. 1964. Die Genitalorgane der nordischen Arten der Gattung *Atheta* Thomson (Col., Staphylinidae). Norsk Entomologisk Tidsskrift, **12**: 327–335.
- Wheeler, A.G., and Hoebeke, E.R. 1994. First records from the Canadian Maritime provinces of three European insects injurious to ornamental

plants. Proceedings of the Entomological Society of Washington, **96**: 749–756.

- Wilson, I.W. 1900. A geography and history of the county of Digby, Nova Scotia. Holloway Brothers, Halifax, Nova Scotia.
- Wright, B. 1989. The fauna of Sable Island. Nova Scotia Museum Curatorial Report 68.

Appendix A

Table A1 lists adventive or presumably adventive aleocharine beetles recorded from Canada, with references to the relevant provinces. Species newly reported in Canada in this paper are listed in bold. The United States records are not included in this table. Records of Atheta sodalis (Erichson) from North America need verification and are probably a misidentification of native Atheta ventricosa Bernhauer. Species marked with [?] may be either Palaearctic and adventive in Canada or Holarctic in distribution; they represent unsolved cases at the moment owing to insufficient distribution records in Canada. Species status in Canada: uncertain means that isolated records have not been confirmed by subsequent citations and the species was not examined by the authors of this paper; established means that the species has been confirmed in Canada by several citations or that it was examined by the authors of this paper from several localities in sufficient numbers.

Appendix continues on the following page.

Table A1. List of adventive or presumably adventive aleocharine beetles recorded from Canada.

Tribe and species	Province	Region of origin
Gymnusini Heer		
Gymnusa brevicollis (Paykull)	Que., Newfoundland	Palaearctic
Aleocharini Fleming		
Aleochara (Coprochara) bilineata Gyllenhal	Newfoundland, P.E.I., N.S., N.B., Que., Ont., Man., Alta., B.C.	Palaearctic
Aleochara (Xenochara) fumata Gravenhorst	N.S., N.B., P.E.I., Que., Ont., Man., Alta., Y.T., B.C.	Palaearctic
Aleochara (s. str.) curtula (Goeze)	N.S., Newfoundland, N.B., Que., Ont., B.C.	Palaearctic
Aleochara (Xenochara) lanuginosa (Gravenhorst)	Newfoundland, Que., Ont., Alta., B.C.	Palaearctic
Aleochara (s. str.) lata Gravenhorst	Ont., Man., Sask., Y.T., B.C.	Palaearctic
Aleochara (Xenochara) tristis Gravenhorst	N.B., Que.	Palaearctic
Aleochara (Calochara) villosa Mannerheim	Alta., B.C.	Palaearctic
Tinotus morion Gravenhorst	N.B., Que., Ont., Alta., B.C.	Palaearctic
Oxypodini Thomson		
Crataraea suturalis (Mannerheim)	N.S., Sask., B.C.	
Ilyobates bennetti Donistorphe	Que.	Palaearctic
"Meotica pallens (Redtenbacher)"	Ont., B.C.	Palaearctic
Devia prospera (Erichson) [?]	Labrador, Ont., Man., Alta., B.C.	Uncertain (Holarctic or Palaearctic and adventive in Canada)
Oxypoda opaca (Gravenhorst)	N.S., Ont.	Palaearctic
Oxypoda operta Sjöberg	N.S., Que., Ont., Alta	Palaearctic
Oxypoda brachyptera (Stephens)	N.B., Que., Ont.	Palaearctic
Athetini Casey		
Acrotona aterrima Gravenhorst	Canada (no specified locality or province)	Palaearctic
Amischa analis (Gravenhorst)	Newfoundland, N.B.	Palaearctic
Dalotia coriaria (Kraatz)	Alta.	Palaearctic
Atheta (Datomicra) celata (Erichson)	N.S.	Palaearctic
Atheta (Datomicra) dadopora Thomson [?]	Newfoundland, N.B.	Uncertain (Holarctic or Palaearctic and adventive in Canada)
Atheta euryptera (Stephens)	Canada (no specified locality or province)	Palaearctic
Atheta (Chaetida) longicornis (Gravenhorst)	N.S., Que.	Palaearctic
Atheta (Dimetrota) picipennis (Mannerheim)	B.C.	Nearctic or Palaearctic (adventive or Holarctic)
Atheta (Dimetrota) subrugosa Märkel and Kiesenwetter	B.C.	Palaearctic (record unconfirmed)

Status in Canada	References	
Uncertain	Klimaszewski 1979, 2000; Campbell and Davies 1991	
Established	Klimaszewski 1984, 2000; Campbell and Davies 1991; Hemachandra et al. 2005; Klimaszewski et al. 2005	
Established	Klimaszewski 1984, 2000; Campbell and Davies 1991; Klimaszewski et al. 2005	
Established	Klimaszewski 1984, 2000; Campbell and Davies 1991; Klimaszewski et al. 2005	
Established	Klimaszewski 1984, 2000; Campbell and Davies 1991	
Established Established	Klimaszewski 1984, 2000; Campbell and Davies 1991 Klimaszewski 1984, 2000; Campbell and Davies 1991; Klimaszewski <i>et al.</i> 2005	
Established	Klimaszewski 1984; Campbell and Davies 1991	
Established	Klimaszewski et al. 2002b, 2005	
Established	Canadian records: this paper. US records: Seevers 1978; Moore and Legner 1975; Downie and Arnett 1996	
Established	Assing 1999	
Established Established	Benick and Lohse 1974; Gusarov 2002; this paperMuona 1984 (US records, as Palaearctic species in North America);Gusarov 2003 (Canadian and US records, considers it a Holarctic species)	
Established	Klimaszewski et al. 2006	
Established	Klimaszewski et al. 2006	
Established	Klimaszewski et al. 2006	
Uncertain	Moore and Legner 1975; Klimaszewski 2000	
Established Established in US and probably established in Canada	Muona 1984; Klimaszewski 2000; Klimaszewski et al. 2005 Muona 1984 (US records); Gusarov 2003 (US records); this paper	
Established	Majka et al. 2006	
Established	Gusarov 2003; Klimaszewski et al. 2005	
Uncertain	Moore and Legner 1975; Klimaszewski 2000	
Established	Muona 1984 (US records); this paper	
Established	Muona 1984 (as Palaearctic species introduced into North America); Lohse and Smetana 1985; Klimaszewski and Winchester 2002 (BC	
Uncertain	records); Gusarov 2003 Moore and Legner 1975; Klimaszewski 2000	

Table A1	(concluded).
----------	--------------

Tribe and species	Province	Region of origin
Atheta (Thinobaena) vestita (Gravenhorst)	N.B., N.S.	Palaearctic
Dinaraea angustula (Gyllenhal)	N.S., P.E.I., Que., Alta.	Palaearctic
Dochmonota rudiventris (Eppelsheim)	Newfoundland, Y.T., N.W.T.	Uncertain (Holarctic or Palaearctic and adventive in Canada)
Geostiba circellaris (Gravenhorst)	Newfoundland	Palaearctic
Mocyta fungi (Gravenhorst)	Newfoundland, N.B., Que., Ont.	Palaearctic
Nehemitropia lividipennis (Mannerheim)	N.B., N.S., P.E.I., Que., Ont.	Palaearctic
Lomechusini Fleming		
Drusilla canaliculata (Fabr.)	Ont., Que.	Palaearctic
Falagriini Mulsant and Rey		
Cordalia obscura (Gravenhorst)	Ont., Que.	Palaearctic
Falagria sulcata (Paykull)	Que., Ont., Alta.	Palaearctic
Gyrophaena affinis (Sahlberg)	N.B., Que., Ont., Man., B.C.	Palaearctic
Autaliini Thomson		
Autalia rivularis (Gravenhorst)	N.B., Que., Ont., Alta., B.C.	Palaearctic
Homalotini Heer		
Homalota plana (Gyllenhal)	N.S., N.B.	Palaearctic
Placusini Fenyes		
Placusa incompleta Sjöberg	N.S., Que., B.C.	Uncertain (adventive or Holarctic)
Placusa tachyporoides (Waltl)	N.B., Que., Ont., B.C.	Uncertain (adventive or Holarctic)

Status in Canada	References	
Established	This paper	
Established	Muona 1984 (US records); this paper	
Established	Muona 1984; Gusarov 2003	
Established	Muona 1984; Gusarov 2002	
Established	Muona 1984; Gusarov 2003; Klimaszewski et al. 2005	
Established	Moore and Legner 1975 (as <i>Nehemitropia sordida</i> (Marsham) from unspecified locality in Canada, and US records); Muona 1984 (as <i>Acrotona sordida</i> (Marsham)); this paper	
Established	Seevers 1978; Muona 1984; Gusarov 2003	
Established	Muona 1984; Hoebeke 1985; Klimaszewski 2000	
Established	Hoebeke 1985; Klimaszewski 2000	
Established	Seevers 1951 (US records); Campbell and Davies 1991; Klimaszewski 2000	
Established	Klimaszewski et al. 2005	
Established	Majka and Klimaszewski 2004	
Established	Klimaszewski et al. 2001	
Established	Moore and Legner 1975 (US records); Klimaszewski et al. 2001	